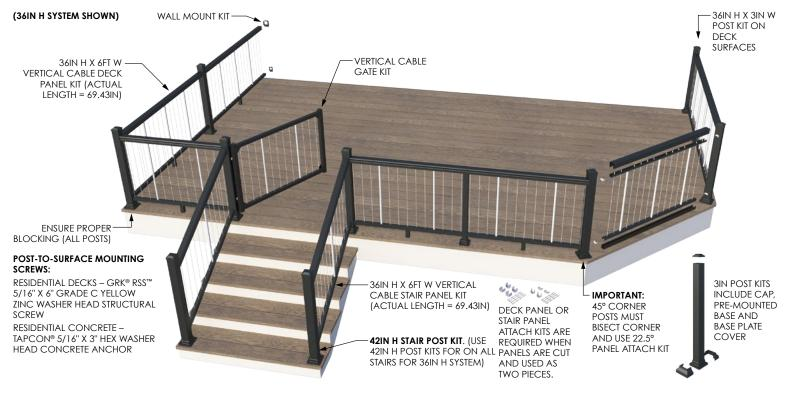
VERTICAL CABLE RAILING OVERVIEW







Prior to construction, check with your local regulatory agency for special code requirements in your area. Common railing height is 36in or 42in. Never span posts more than 8ft on center for cable railing systems. Always ensure there is proper blocking under each post as per diagram above and as per installation instructions. Read installation instructions and view installation videos to get a complete understanding of how the Williams products assemble.

ACCESSORIES:



Gate Kits and Hardware



Lighting Options



ADA Handrail Kits



VERTICAL CABLE RAILING PLANNER

WHAT YOU WILL NEED	ΟΤΥ	BLACK	WHITE	BRONZE
VERTICAL CABLE PANEL KITS Kits Include: 6ft Top Rail Snap, 6ft Bottom Rail Snap, 6ft Pre-strung Vertical Stainless Steel Cable Railing Panel, 16 Tensioning Blocks, 3 Stainless Steel Support Rods, Allen Wrench, Deck or Stair Panel Attach Kit		MENARDS SKUS		
36in H x 6ft W Vertical Cable Deck Panel (Actual length is 69.43in)		1717918 D	1717919 D	1717920 D
36in H x 6ft W Vertical Cable Stair Panel (Actual length is 69.43in)		1717909 D	1717910 D	1717911 D
ALUMINUM POST KITS Include: assembled post and base plate, post cap and	l post base pla	te vinyl skirt.		
36in H x 3in W Aluminum Post Kit (actual length 38.25in)		1717819 D	1717823 D	1717822 s
42in H x 3in W Aluminum Post Kit (actual length 43.5in)		1717824 D	1717829 D	1717828 s
ADDITIONAL KITS				
Straight Wall Mount Kit		1717851 D	1717852 D	1717848 s
Jig/Touch-up Paint		1717864 D	1717866 D	1717862 s
Gate Kit (Aluminum balusters, not cables. Adjustable up to 40in wide)		1717854 D	1717858 D	1717857 D
Deck Panel Attach Kit		1717836 s		
22.5° Panel Attach Kit		1717839 D		
45° Wall Mount Kit		1717842 D		
Stair Panel Attach Kit		1717845 s		
Stainless Steel Cable Cutter		1717965 D		
HARDWARE				
GRK® RSS™ 5/16in x 6in Grade C Yellow Zinc Washer Head Structural Screw		2300203 s		
Tapcon® 5/16in x 3in Hex Washer Head Concrete Anchors		2327302 s		

S=Stocked in Stores D=Menards Distribution Center M=Special Order from Manufacturer

HELPFUL ORDERING INFORMATION:

- 1. Cable frame kits include attachment clips and screws. If panels are cut and two pieces are used for installation, a Deck Panel Attach Kit must be purchased.
- 2. Anchors and fasteners to secure posts to concrete or wood are **NOT INCLUDED** in kits.
- 3. Maximum post spacing on deck for horizontal cable railing is 8ft on center.

IMPORTANT NOTES:

- Actual vertical cable panel sizes: 6ft Panels = 69.43in.
- 3in posts are required to reach 6ft lengths.
- Cable stair railing panels will accommodate 30-40° stair angles.
- 42in H post kits are required for middle and bottom stair posts when installing a 36in H railing system.
- 45° deck angles require 22.5° clips applied to each side of the post. The 22.5° clip kit is sold **SEPARATELY**.
- Two 3in posts are recommended on top of deck surface if stair riser is not at a 90° angle from deck frame.

TOOLS RECOMMENDED FOR INSTALLATION



Cordless Drill (hammer drill for concrete)



Bar Clamps



6in #2 Square Drive Bit



Level



Miter Saw (with nonferrous blade)



Horizontal Cable Tool Kit



Tape Measure and Pencil



84-Tooth Nonferrous Blade



Cable Gripper Tool



Safety Glasses

3/16in Drill Bit

Carrier and a

3/16in Masonry Drill Bit (concrete applications)



5/16in and 5/8in Drill Bits (for LED Lighting application)



Stainless Steel Cable Cutter

RECOMMENDED POST-TO-SURFACE HARDWARE

WOOD OR COMPOSITE DECKING

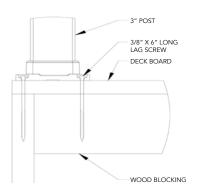


GRK® RSS™ 5/16in x 6in Grade C Yellow Zinc Washer Head Structural Screw

Residential applications only. Available at Menards.

SKU: 2300203

Stocked in stores.

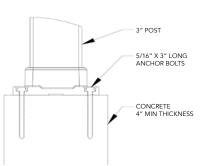


CONCRETE APPLICATIONS

Tapcon[®] 5/16in x 3in Hex Washer Head Concrete Anchor Residential applications only. Available at Menards.

SKU: 2327302

Stocked in stores.



S=Stocked in Stores; D=Menards Distribution Center; M=Special Order from Manufacturer